

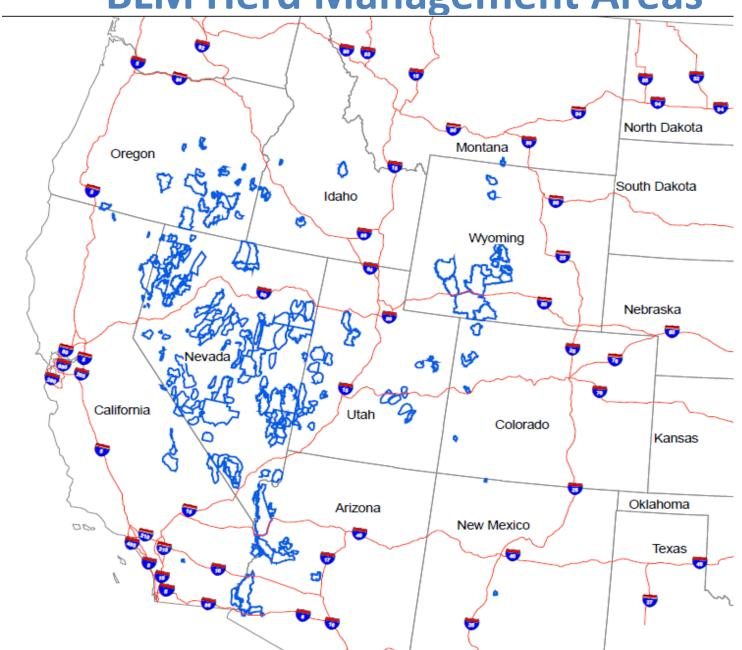
Management Authority – Wild Horse and Burros Act (1971 as amended)

- Only applies to public lands administered by BLM & USFS
- Manage where found in 1971 (Can't relocate to where they didn't exist in 1971)
- Maintain thriving natural ecological balance in combination with other uses
- Immediately remove excess animals and determine if AML will be achieved by removal, destruction or other means – sterilization
- Make excess animals available for adoption
- Destroy those for which no adoption demand exists
- Sell w/o limitation if offered unsuccessfully for adoption x 3 and those \geq 10 years
- Limitations in Appropriations Acts on destruction, slaughter

Terms

Wild Horses and Burros	 Includes: Unbranded, unclaimed horses and burros that use public lands as all or part of their habitat; Animals removed from these lands by an authorized officer; Animals born to a wild horse or burro in BLM facilities that have not lost wild status under Sec 3 of the Act (e.g. not been transferred for private maintenance and adoption) 43 CFR 4700.0-5
Feral	An animal living in the wild but descended from domesticated individuals
Estray	Any domestic animal found wandering at large or lost, particularly if the owner is unknown

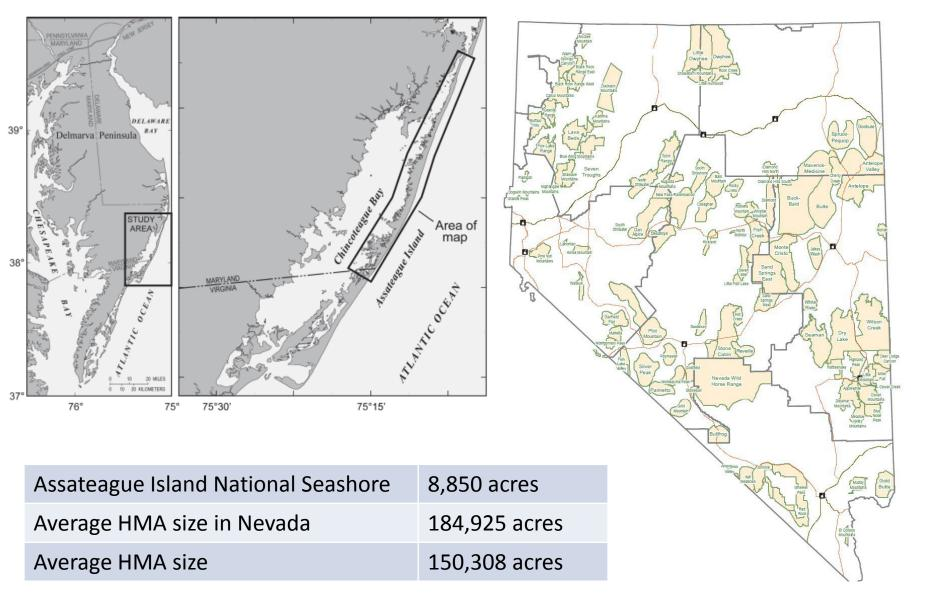
BLM Herd Management Areas



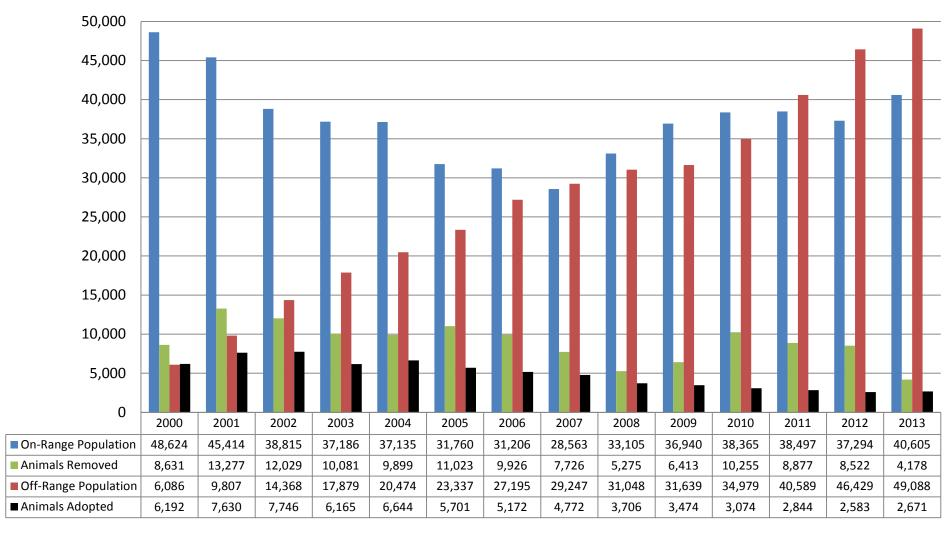
Wild Horse and Burro Program Components

- Conducting population inventories
- Establishing and maintaining AML
- Monitoring herd and rangeland health
- Determining methods for achieving AML
- Caring for animals removed from the range
- Placing animals in private care
- Conducting research sound science for management

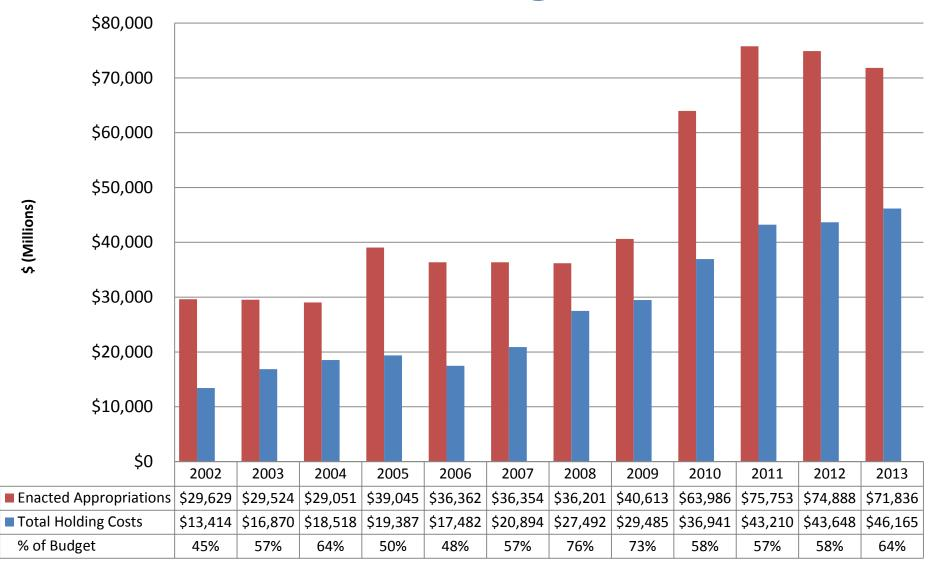




Removals, Adoptions, On-Range and Off-Range Populations

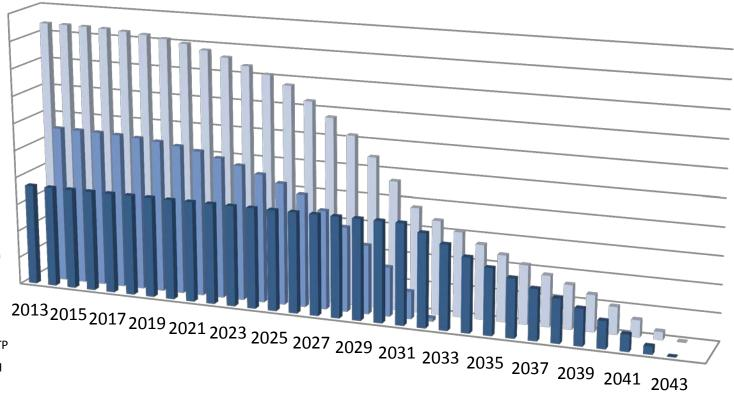


Enacted Appropriations vs. Holding Costs



Declining Costs as Animals Reach End of Life in Holding

\$50,000,000.00 \$45,000,000.00 \$40,000,000.00 \$35,000,000.00 \$30,000,000.00 \$25,000,000.00 \$20,000,000.00 \$10,000,000.00



- Cost for Animals In LTP
- Cost of Animals in STH
- Total Holding Costs

Year	2013	2015	2017	2019	2021	2023	2025	2027	2029	2031	2033	2035	2037	2039	2041	2043
Animal # in STH	15719	15661	15454	14998	14153	12910	11301	8473	4924	318	0	0	0	0	0	0
Animal # in LTP	33761	33761	33761	33761	33761	33761	33761	33761	33761	33761	28270	22128	16984	12244	5601	0
Total Number in Holding	49480	49422	49215	48759	47914	46671	45062	42234	38685	34079	28,270	22128	16984	12244	5601	0

On-Range Population Growth Scenario Assumes No Removals and No Population Growth Suppression

